

Hybrid Ultrasonic Flow Meter

DXN Portable Ultrasonic Flow and Energy Meter

DESCRIPTION

The DXN Portable Ultrasonic Flow and Energy Meter is a true hybrid instrument, capable of measuring liquid flow with multiple technologies, including: Doppler, transit time and liquid thermal (heat energy) flow. Easy to install by clamping onto the outside of the pipe, the DXN measures flow using non-invasive ultrasonic sensors. Compatible with a pipe wall thickness gauge, inside pipe diameter can be verified to ensure accurate ultrasonic measurements when piping details are unknown or unavailable.

The DXN has a number of advanced features including a touchscreen interface, full-color graphing, wizard-based start-up configuration, USB connectivity, and Modbus TCP/IP connectivity. These features make it easy for technicians to obtain accurate readings while capturing flow surges and high-speed batch operations. The DXN captures and displays multiple user-defined and application parameters at once and can record the data with an easy-to-use data logging function. The ability to monitor and record several parameters at once allows technicians to verify and troubleshoot permanent flow installations with ease.

OPERATION

Transit time flow meters measure the time difference between the travel time of an ultrasound wave going with the fluid flow and then against the fluid flow. This time difference is used to calculate the velocity of the fluid traveling in a closed-pipe system. The transducers used in transit time measurements operate alternately as transmitters and receivers. Transit time measurements are bi-directional and are most effective for fluids that have low concentrations of suspended solids.

Doppler flow meters operate by transmitting an ultrasonic wave from a transducer through the pipe wall and into the moving liquid. The sound wave is "reflected" by suspended particles or bubbles moving with the liquid and ultimately gathered by the receiving transducer. A frequency shift (Doppler effect) will occur that is directly proportional to the speed of the moving particles or bubbles. This shift in frequency is interpreted by the digital signal processor (DSP) and converted to a fluid velocity measurement.

Using its built-in hybrid technology, the DXN will automatically choose which type of flow measurement to read based on signal quality during operation. Regardless of the method used to determine velocity, multiplying the pipe's cross-sectional area by the fluid velocity produces a volumetric flow rate. The measurement also presumes that the pipe is completely full during the measurement cycle.

When used in conjunction with flow measurement, temperature measurements can yield energy usage readings in the form of heat flow. To find the net heat loss or gain, energy usage is calculated by multiplying the flow rate of the heat transfer fluid by the change of heat content in the fluid after it has done some kind of work

An ultrasonic meter equipped with heat flow capabilities measures the rate and quantity of heat delivered or removed from devices such as heat exchangers. The instrument measures the volumetric flow rate of the heat exchanger liquid, the temperature at the inlet pipe and the temperature at the outlet pipe.



Rate of Heat Delivery = Q * $(T_{ln} - T_{Out})$ * C * ρ

Where...

Q = Volumetric flow rate


 T_{ln} = Temperature at the Inlet

T_{Out} = Temperature at the Outlet

C = Heat Capacity

 ρ = Density of fluid

By applying a scaling factor, this heat flow measurement can be expressed in the units of your choosing (Btu, Watts, Joules, Kilowatts and so on).





SPECIFICATIONS

Process Monitoring Inputs/Outputs

Connector	15-pin high-density DSUB		
Breakout Box	0.2 in. quick disconnect screw terminal; 15-pin to adapter box; 6 ft (1.8 m) of cable (DSUB to DSUB connectors)		
Analog Inputs/Outputs	Energy/Temperature (2) tab type PT1000 RTDs. Can handle various temperature ranges from –58570° F (–50300° C), based on RTD type		
	Current output 420 mA active/passive 1% accuracy		
Sensor Supply	14V @ 50 mA max for powering current or voltage sensors		
Digital Output	Open collector, external pull-up; Rate or total pulse user selectable		
	Rate pulse: 01000 Hz	Total pulse: 33 ms duration	
Digital Input	Totalizer reset, external pull-up, software enabled		
Auxiliary Inputs	Voltage input. 05V or 010V, 1% accuracy, Software scaling and control, 80 k Ohms input impedance, Data log capable		
Voltage Output	05V or 010V output voltage, 1% accuracy, Software scaling and control, 100 Ohms output impedance		

System

Flow: Ultrasonic transit time and Doppler (reflection of acoustic signals); hybrid operation; liquid thermal energy Pipe wall thickness: Ultrasonic transit time of acoustic signals				
Transit Time: Bi-directional to 40 FPS (12	MPS)	Doppler: Uni-direct	tional to 40	FPS (12 MPS)
Transit Time: ±1% of reading or ±0.01 FPS (0.003 MPS), whichever is greater.			Doppler: 2% of full scale	
0.001 FPS (0.0003 MPS)				
±0.1% of reading				
Absolute: 0.5° F (1° C) Difference: 0.2° F (0.5° C) Resolution: 0.02° F (0.01° C)				
Greater than 300 sites stored in 1 GB; download to USB flash drive				
0.110 seconds update/filter rate. Transit time, up to 50 Hz high speed mode				
Internal 11.1V lithium ion battery, 75 W-hr. Provides 69 hr of continuous operation with battery and indefinitely on external power. Complete charge at 32104° F (040° C), 4 hours when powered off.				
Transmitter: 1030V DC via 3-pin connector, 40 W, minimum; 3.6 A re-settable fuse Supplies: Desktop adapter: 100240V AC 50/60 Hz 50 W 1018 V; Cigarette lighter adapter: 5 A fused				
North American plug (2 flat & 1 round prong; NEMA 5/15P); Chinese plug (3 flat prongs; GB2099); Euro plug (2 round prongs; CEE7/7); U.K./Singapore plug (3 rectangular prongs; BS1363A) Japanese plug (2 flat & 1 round, JIS8303, w/ 3-2 prong adapter) Australian plug (3 flat prongs, AS3112)				
800 × 480 WVGA color outdoor readable display; gloved-operation resistive touch screen 6 in. × 3.6 in. (152.4 mm × 41.44 mm)				
Battery powered: -4110° F (-2045°	C)	Externally powere	d: –20…14	10° F (−3060° C)
Do not exceed 175° F (80° C)				
Water/dust resistant				
Multi-language: English, Spanish, German, French, Portuguese, Japanese, Russian, Italian, Dutch, Norwegian, and Swedish				
Safety: UL61010-1, CSA C22.2 No. 61010-1, EN61010-1 Directives: 2006/95/EC low Voltage, 2004/108/EC EMC				
	Pipe wall thickness: Ultrasonic transit tin Liquid dominant fluids, acoustically cond Transit Time: Bi-directional to 40 FPS (12 Transit Time: ±1% of reading or ±0.01 FF 0.001 FPS (0.0003 MPS) ±0.1% of reading Absolute: 0.5° F (1° C) Greater than 300 sites stored in 1 GB; dov 0.110 seconds update/filter rate. Transi Internal 11.1V lithium ion battery, 75 W-h external power. Complete charge at 32 Transmitter: 1030V DC via 3-pin conne Supplies: Desktop adapter: 100240V A North American plug (2 flat & 1 round pre Euro plug (2 round prongs; CEE7/7); U.K./ Japanese plug (2 flat & 1 round, JIS8303, Australian plug (3 flat prongs, AS3112) 800 × 480 WVGA color outdoor readable gloved-operation resistive touch screen 6 Battery powered: -4110° F (-2045° Do not exceed 175° F (80° C) Water/dust resistant Multi-language: English, Spanish, German, French, Portug	Pipe wall thickness: Ultrasonic transit time of acoustic signal Liquid dominant fluids, acoustically conductive Transit Time: Bi-directional to 40 FPS (12 MPS) Transit Time: ±1% of reading or ±0.01 FPS (0.003 MPS), which 0.001 FPS (0.0003 MPS) ±0.1% of reading Absolute: 0.5° F (1° C) Greater than 300 sites stored in 1 GB; download to USB flash of 0.110 seconds update/filter rate. Transit time, up to 50 Hz h Internal 11.1V lithium ion battery, 75 W-hr. Provides 69 hr of external power. Complete charge at 32104° F (040° C), 41 Transmitter: 1030V DC via 3-pin connector, 40 W, minimum Supplies: Desktop adapter: 100240V AC 50/60 Hz 50 W 10. North American plug (2 flat & 1 round prong; NEMA 5/15P); Cleuro plug (2 round prongs; CEE7/7); U.K./Singapore plug (3 red Japanese plug (2 flat & 1 round, JIS8303, w/ 3-2 prong adapte Australian plug (3 flat prongs, AS3112) 800 × 480 WVGA color outdoor readable display; gloved-operation resistive touch screen 6 in. × 3.6 in. (152.4 m Battery powered: -4110° F (-2045° C) Do not exceed 175° F (80° C) Water/dust resistant Multi-language: English, Spanish, German, French, Portuguese, Japanese, Russen Scholars (150 m) and screen	Pipe wall thickness: Ultrasonic transit time of acoustic signals Liquid dominant fluids, acoustically conductive Transit Time: Bi-directional to 40 FPS (12 MPS) Doppler: Uni-direct Transit Time: ±1% of reading or ±0.01 FPS (0.003 MPS), whichever is greater. 0.001 FPS (0.0003 MPS) ±0.1% of reading Absolute: 0.5° F (1° C) Difference: 0.2° F (0.5° C) Greater than 300 sites stored in 1 GB; download to USB flash drive 0.110 seconds update/filter rate. Transit time, up to 50 Hz high speed mode Internal 11.1V lithium ion battery, 75 W-hr. Provides 69 hr of continuous operatic external power. Complete charge at 32104° F (040° C), 4 hours when powered Transmitter: 1030V DC via 3-pin connector, 40 W, minimum; 3.6 A re-settable fus Supplies: Desktop adapter: 100240V AC 50/60 Hz 50 W 1018 V; Cigarette light North American plug (2 flat & 1 round prong; NEMA 5/15P); Chinese plug (3 flat progund prongs; CEE7/7); U.K./Singapore plug (3 rectangular prongs; BS' Japanese plug (2 flat & 1 round, JIS8303, w/ 3-2 prong adapter) Australian plug (3 flat prongs, AS3112) 800 × 480 WVGA color outdoor readable display; gloved-operation resistive touch screen 6 in. × 3.6 in. (152.4 mm × 41.44 mm) Battery powered: -4110° F (-2045° C) Do not exceed 175° F (80° C) Water/dust resistant Multi-language: English, Spanish, German, French, Portuguese, Japanese, Russian, Italian, Dutch, No.	Pipe wall thickness: Ultrasonic transit time of acoustic signals Liquid dominant fluids, acoustically conductive Transit Time: Bi-directional to 40 FPS (12 MPS) Doppler: Uni-directional to 40 FPS (12 MPS) Transit Time: ±1% of reading or ±0.01 FPS (0.003 MPS), whichever is greater. 0.001 FPS (0.0003 MPS) ±0.1% of reading Absolute: 0.5° F (1° C) Difference: 0.2° F (0.5° C) Resoluti Greater than 300 sites stored in 1 GB; download to USB flash drive 0.110 seconds update/filter rate. Transit time, up to 50 Hz high speed mode Internal 11.1V lithium ion battery, 75 W-hr. Provides 69 hr of continuous operation with bat external power. Complete charge at 32104° F (040° C), 4 hours when powered off. Transmitter: 1030V DC via 3-pin connector, 40 W, minimum; 3.6 A re-settable fuse Supplies: Desktop adapter: 100240V AC 50/60 Hz 50 W 1018 V; Cigarette lighter adapter North American plug (2 flat & 1 round prong; NEMA 5/15P); Chinese plug (3 flat prongs; GB20 Euro plug (2 round prongs; CEE7/7); U.K./Singapore plug (3 rectangular prongs; BS1363A) Japanese plug (2 flat & 1 round, JIS8303, w/ 3-2 prong adapter) Australian plug (3 flat prongs, AS3112) 800 × 480 WVGA color outdoor readable display; gloved-operation resistive touch screen 6 in. × 3.6 in. (152.4 mm × 41.44 mm) Battery powered: -4110° F (-2045° C) Do not exceed 175° F (80° C) Water/dust resistant Multi-language: English, Spanish, German, French, Portuguese, Japanese, Russian, Italian, Dutch, Norwegian, a

Transducers

Pipe Sizes	1/2 in. and larger; US standard pipe tables are built into user Interface			
Housing Material	DTTSU: CPVC, Ultem®, and anodized aluminum track system; nickel-plated brass connector with Teflon® insulation	DTTR: PBT glass filled, Ultem, Nylon cord grip, PVC cable jacket	DTTL/DT94: CPVC, Ultem®; nickel-plated brass connector with Teflon® insulation	DTTH: PTFE, Vespel, Nickel- plated brass cord grip PFA cable jacket
Pipe Surface Temperature	DTTSU/DTTL: -40194° F (-4090° C)	DTTR: -40250° F (-40121° C)	DT94: -40194° F (-4090° C)	DTTH: -40350° F (-40176° C)
Transducer Frequency	DTTSU: 2 MHz	DTTR/DTTH: 1 MHz	DTTL: 500 kHz	DT94: 625 kHz
Cable Length	Transit time: 20 ft (6 m) paired coaxial cable, BNC to BNC, Doppler: 20 ft (6 m) paired coaxial cable, BNC to 4-pin			
Pipe Thickness	Dual mode transducer with 6 ft (1.8 m) of cable (BNC ends)			
RTDs	2 x platinum 385, 1000 Ohm, 3-wire PVC jacketed cable standard with quick connector			

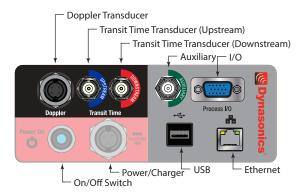
Process Monitoring Inputs/Outputs

Connector	15-pin high-density DSUB		
Breakout Box	0.2 in. quick disconnect screw terminal; 15-pin to adapter box; 6 ft (1.8 m) of cable (DSUB to DSUB connectors)		
	Energy/Temperature (2) tab type PT1000 RTDs.		
Inputs/Outputs	Can handle various temperature ranges from –58570° F (–50300° C), based on RTD type		
	Current output 420 mA active/passive 1% accuracy		
Sensor Supply	14V @ 50 mA max for powering current or voltage sensors		
	Open collector, external pull-up; Rate or total pulse user selectable		
Digital Output	Rate pulse: 01000 Hz	Total pulse: 33 ms duration	
Digital Input	Totalizer reset, external pull-up		
Auxiliary Inputs	Voltage input. 05V or 010V, 1% accuracy Software scaling and control 80 k Ohms input impedance		
Voltage Output	05V or 010V output voltage, 1% accuracy Software scaling and control 100 Ohms output impedance		

MOUNTING SYSTEM

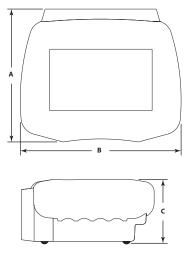
For DTTR transducers, the rail mounting kit aids in installation and positioning of the transducers. Transducers slide on the rails, which have measurement markings that are used for proper spacing of transducers.

DXN CONNECTION PANEL



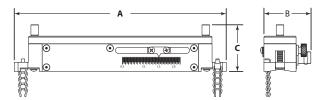
DIMENSIONS

DXN Transmitter

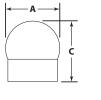


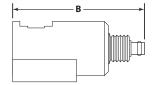
Α	В	С
7.78 in. (197.6 mm)	9.45 in. (240.0 mm)	3.77 in. (95.7 mm)

Transducers

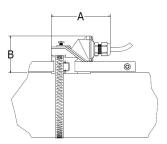


DTTSU Transit Time Transducer

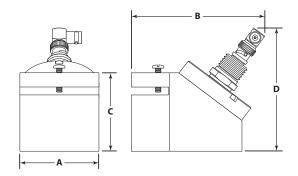




DT94 Doppler Transducer




DTTR Transit Time Transducer



DTTL/DTTH Transit Time Transducer

	Α	В	C	D	Minimum Pipe O.D.	Maximum Pipe O.D.
DTTSU	7.00 in. (177.8 mm)	1.65 in. (41.9 mm)	1.54 in. (39.1 mm)	_	0.5 in. (12 mm)	2.4 in. (60.3 mm)
DT94	1.70 in. (43.2 mm)	4.13 in. (104.9 mm)	1.89 in. (48.0 mm)	_	1.0 in. (25 mm)	60 in. (1524 mm)
DTTR	3.75 in. (95 mm)	2.35 in. (60 mm)	<u> </u>	_	2.0 in. (50 mm)	98 in. (2500 mm)
DTTL	2.50 in. (63.5 mm)	4.21 in. (106.9 mm)	2.48 in. (63.0 mm)	3.90 in. (99.0 mm)	16 in. (400 mm)	120 in. (3050 mm)
DTTH	1.70 in. (43.2 mm)	2.95 in. (74.9 mm)	1.54 in. (39.1 mm)	3.00 in. (76.2 mm)	2 in. (50 mm)	98 in. (2500 mm)

MODEL NUMBERS



SENSOR AND HARDWARE KIT OPTIONS

Basic Small pipe and standard pipe transit time transducers (1) Couplant, grease; 5.3 oz; Dow 111 (1) Couplant, Ultrasound gel; 0.25 liter bottle (4) Stainless steel straps (1/2" wide, 12-5/16" max dia., worm drive clamp)		
Transit Time Standard Temperature	Basic Kit and large pipe transducers	
Hybrid	Basic kit and Doppler transducers	
Basic kit and non-invasive RTDs (1) Silicone Heat Sink Compound; 5 oz. syringe (1) RTD Installation tape, 36 feet		
Full	Basic kit plus all, transit time, Doppler, RTDs and pipe wall thickness gauge (1) Silicone Heat Sink Compound; 5 oz. syringe RTD Installation tape, 36 feet (2) Stainless steel straps (1/2" wide, 21-1/4" max dia., worm drive clamp)	
NOTE III I I I		

NOTE: High temperature transducers available separately.

PARTS AND ACCESSORIES

Power Cords and Cables

Part Number	Description
D005-2109-013	North American Plug (2 flat & 1 round prong; NEMA 5/15P)
D005-2109-015	UK Plug (3 rectangular prongs; BS1363A)
D005-2109-016	European Plug (2 round prongs; CEE7/7)
D005-2109-017	Japan Plug (2 flat & 1 round, JIS8303, w/ 3-2 prong adapter)
D005-2109-014	China Plug (3 flat prongs; GB2099)
D005-2109-018	Australian Power Plug (3 Flat Prongs; AS3112)
D005-2129-020	Transit Time Cables, 20 ft (6 m)
D005-2129-050	Transit Time Cables, 50 ft (15 m)
D005-2129-100	Transit Time Cables, 100 ft (30 m)
D005-2130-020	Doppler Cables, 20 ft (6 m)
D005-2130-050	Doppler Cables, 50 ft (15 m)
D005-2130-100	Doppler Cables, 100 ft (30 m)

Transducers (Heads with Case)

Part Number	Description	Minimum Pipe O.D.	Maximum Pipe O.D.
D010-2200-002-C	DTTSU Universal Small Pipe	0.5 in. (12 mm)	2.4 in. (60.3 mm)
D071-0107-302-C	DTTR Standard Pipe	2.0 in. (50 mm)	98 in. (2500 mm)
D071-0110-200-C	DTTL Large Pipe	16 in. (400 mm)	120 in. (3050 mm)
D071-0112-001-C	DT94 Doppler Transducer	1 in. (25 mm)	60 in. (1524 mm)
DTTH-020-D000-N-C	DTTH High Temperature, Standard Pipe Kit	2 in. (50 mm)	98 in. (2500 mm)

Spare Parts

Part Number	Description
D002-2007-004	0392° F (0200° C) RTD Silicone stretch tape
D002-2007-001	36 in. (914 mm) SS Hose clamp / transducer strap
D002-2007-005	72 in. (1829 mm) SS Hose clamp / transducer strap
D002-2011-014	AcquaSonic 100
D002-2011-001	Acoustic couplant, grease (Dow 111), 150° F (65° C) 5.3 oz (150.2 gram) tube
D002-2011-011	Acoustic couplant, paste high temperature, 5 oz (142 gram) tube, 392° F (200° C)
D010-2102-310	DTTR rail
D040-0115-003-T	Wall thickness gauge, 6 ft (1.83 m)
D010-3000-128	Industrial RTD Kit ¹ , 1000 Ohm, 392° F (200° C); 20 ft (6 m) cable
D010-3000-130	Industrial RTD Kit ¹ , 1000 Ohm, 392° F (200° C); 50 ft (15 m) cable
D010-3000-132	Industrial RTD Kit ¹ , 1000 Ohm, 392° F (200° C); 100 ft (30 m) cable

¹ RTD Kits include 2 RTDs, heat sink compound and installation tape.

INTENTIONAL BLANK PAGE



contractual obligation exists. © 2015 Badger Meter, Inc. All rights reserved.

www.badgermeter.com