

Recordall® Disc Meters

Badger Meter Lead-Free Bronze Alloy Models 120 & 170, Sizes 1-1/2" (40 mm) & 2" (50 mm), NSF/ANSI Standards 61 and 372 Certified

DESCRIPTION

The Recordall Models 120 and 170 Disc Series meters meet or exceed the most recent revision of AWWA Standard C700 and are available in a lead-free bronze alloy. Both meters comply with the lead-free provisions of the Safe Drinking Water Act, are certified to NSF/ANSI Standards 61 and 372 (Trade Designations: M120-LL and M170LL) and carry the NSF-61 mark on the housing. All components of the lead-free bronze alloy meter (housing, measuring element, seals, and so on) comprise the certified system.

Applications: For use in measurement of potable cold water in residential, commercial and industrial services where flow is in one direction only.

Operation: Water flows through the meter's strainer and into the measuring chamber where it causes the disc to nutate. The disc, which moves freely, nutates on its own ball, guided by a thrust roller. A drive magnet transmits the motion of the disc to a follower magnet located within the permanently sealed register. The follower magnet is connected to the register gear train. The gear train reduces the disc nutations into volume totalization units displayed on the register or encoder face.

Operating Performance: The Recordall Disc Series meters meet or exceed registration accuracy for the low flow rates (95%), normal operating flow rates (100 \pm 1.5%), and maximum continuous operation flow rates as specifically stated in AWWA Standard C700.

Construction: Recordall Disc meter construction, which complies with ANSI/AWWA standard C700, consists of three basic components: meter housing, measuring chamber, and permanently sealed register or encoder. The water meter is available in a lead-free bronze alloy. A corrosion-resistant engineered polymer material is used for the measuring chamber.

Magnetic Drive: Direct magnetic drive, through the use of high-strength magnets, provides positive, reliable and dependable register coupling for straight-reading or AMR/AMI meter reading options.

Tamper-Proof Features: Unauthorized removal of the register or encoder is inhibited by the option of a tamper detection seal wire screw, TORX[®] tamper-resistant seal screw or the proprietary tamper-resistant keyed seal screw. Each can be installed at the meter site or at the factory.

Maintenance: Badger Meter Recordall Disc Series meters are designed and manufactured to provide long-term service with minimal maintenance. When maintenance is required, it can be performed easily either at the meter installation or at any other convenient location.

To simplify maintenance, the register, measuring chamber, and strainer can be replaced without removing the meter housing from the installation. No change gears are required for accuracy calibration. Interchangeability of parts among like-sized meters minimizes spare parts inventory investment. The built-in strainer has an effective straining area of twice the inlet size.

Connections: Companion flanges in cast iron or NL bronze are available as options. Straight connection sets are available in NL bronze.



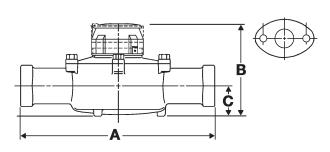
SPECIFICATIONS

Meter Model	M120	M170	
Typical Operating Range	2.5120 gpm	2.5170 gpm	
(100% ± 1.5%)	(0.5727 m³/hr)	(0.5739 m ³ /hr)	
Low Flow (Min. 95%)	1.25 gpm (0.28 m ³ /hr)	1.5 gpm (0.34 m ³ /hr)	
Maximum Continuous Operation	80 gpm (18 m³/hr)	100 gpm (23 m³/hr)	
Pressure Loss at Maximum	4.8 psi at 80 gpm	3.3 psi at 100 gpm	
Continuous Operation	(0.33 bar at 18 m ³ /hr)	(0.23 bar at 23 m³/hr)	
Maximum Operating Temperature	80° F (26° C)	80° F (26° C)	
Maximum Operating Pressure	150 psi (10 bar)	150 psi (10 bar)	
Measuring Element	Nutating disc, positive displacement	Nutating disc, positive displacement	
Meter Connections	1-1/2" AWWA two- bolt elliptical flange, drilled or 1-1/211-1/2 NPT internal pipe threads	2" AWWA two-bolt elliptical flange, drilled or 211-1/2 NPT internal pipe threads	
Test Plugs	st Plugs Optional 1" NPT test plug (TP)		

Materials

Meter Housing	Lead-free bronze alloy		
Housing Top Plates	Lead-free bronze alloy		
Measuring Chamber	Engineered polymer		
Disc	Engineered polymer		
Trim	Stainless steel		
Strainer	Engineered polymer		
Disc Spindle	Stainless steel		
Magnet	Ceramic		
Magnet Spindle	Stainless steel		
Register Lid and Shroud	Engineered polymer, bronze		

Product Data Sheet



Meter Size	Meter Model	A Laying Length	B Height Reg./RTR	C Centerline Base	Width	Approx. Shipping Weight
1-1/2"	120 EL, Hex	12-5/8"	7"	2-3/8"	8-3/4"	19 lb
(40 mm)	120 EL, TP	(321 mm)	(178 mm)	(60 mm)	(222 mm)	(8.6 kg)
1-1/2"	120 ELL	13"	7"	2-3/8"	8-3/4"	19 lb
(40 mm)	120 ELL, TP	(330 mm)	(178 mm)	(60 mm)	(222 mm)	(8.6 kg)
2"	170 EL, Hex	15-1/4"	8"	2-7/8"	9-1/2"	30 lb
(50 mm)	170 EL, TP	(387 mm)	(203 mm)	(73 mm)	(241 mm)	(13.6 kg)
2"	170 ELL	17"	8"	2-7/8"	9-1/2"	30 lb
(50 mm)	170 ELL, TP	(432 mm)	(203 mm)	(73 mm)	(241 mm)	(13.6 kg)
EL = Elliptical	ELL = Elliptical I	₋ong	Hex = Hexago Thread	on, 1-1/211-1/	'2" NPT	TP=Test Plug 1"

REGISTERS / ENCODERS

Standard—Sweep-Hand Registration

The standard register is a straight-reading, permanently sealed magnetic drive register. Dirt, moisture, tampering and lens fogging problems are eliminated. The register has a six-odometer wheel totalization display, 360° test circle with center sweep hand, and flow finder to detect leaks. Register gearing is made of self-lubricating engineered polymer, which minimizes friction and provides long life. The multi-position register simplifies meter installation and reading. The register capacity is 10,000,000 gallons (1,000,000 ft³, 100,000 m³).

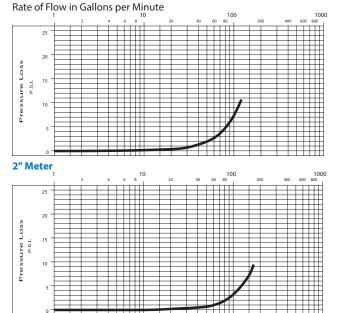


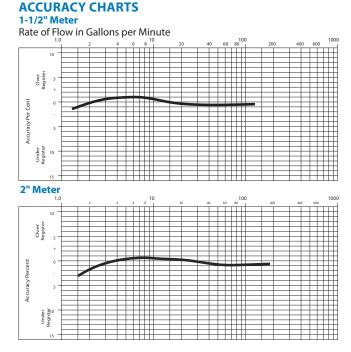
Meter Model	Gallon	Cubic Feet	Cubic Meter
120	100	10	1/0.1
170	100	10	1

Optional—Encoders for AMR/AMI Reading Solutions

AMR/AMI solutions are available for all Recordall Disc Series meters. All reading options can be removed from the meter without disrupting water service. Badger Meter encoders provide years of reliable, accurate readings for a variety of applications and are also available pre-wired to Badger Meter approved AMR/AMI solutions. See details at www.badgermeter.com.

PRESSURE LOSS CHARTS 1-1/2" Meter





Making Water Visible[®]

MAKING WATER VISIBLE and RECORDALL are registered trademarks of Badger Meter, Inc. Other trademarks appearing in this document are the property of their respective entities. Due to continuous research, product improvements and enhancements, Badger Meter reserves the right to change product or system specifications without notice, except to the extent an outstanding contractual obligation exists. © 2015 Badger Meter, Inc. All rights reserved.

www.badgermeter.com

The Americas | Badger Meter | 4545 West Brown Deer Rd | PO Box 245036 | Milwaukee, WI 53224-9536 | 800-876-3837 | 414-355-0400 México | Badger Meter de las Americas, S.A. de C.V. | Pedro Luis Ogazón N°32 | Esq. Angelina N°24 | Colonia Guadalupe Inn | CP 01050 | México, DF | México | +52-55-5662-0882

Europe, Middle East and Africa | Badger Meter Europa GmbH | Nurtinger Str 76 | 72639 Neuffen | Germany | +49-7025-9208-0 Europe, Middle East Branch Office | Badger Meter Europa | PO Box 341442 | Dubai Silicon Oasis, Head Quarter Building, Wing C, Office #C209 | Dubai / UAE | +971-4-371 2503 Czech Republic | Badger Meter Czech Republic s.r.o. | Maříkova 2082/26 | 621 00 Brno, Czech Republic | +420-5-41420411

Slovakia | Badger Meter Slovakia s.r.o. | Racianska 109/B | 831 02 Bratislava, Slovakia | +421-2-44 63 83 01 Asia Pacific | Badger Meter | 80 Marine Parade Rd | 21-06 Parkway Parade | Singapore 449269 | +65-63464836

China | Badger Meter | 7-1202 | 99 Hangzhong Road | Minhang District | Shanghai | China 201101 | +86-21-5763 5412